## Texas Commission on Special Education Funding

WORKING GROUP RECOMMENDATIONS FOR CONSIDERATION DRAFT – AUGUST 10, 2022

# Non-Formula Based Funding Recommendations

**Evaluation Cost Offset:** Costs vary significantly for evaluations based on the individual student.

Fund LEAs to recover some costs by reimbursing at some fixed amount per evaluation:

\$250 per Evaluation = \$25M Annual Statewide Cost; \$500 per Evaluation = \$50M Annual Statewide Cost; \$1,000 per Evaluation = \$100M Annual Statewide Cost

### Stipends/increased funding for SPED Educators (Cost TBD)

Stipend per sped teacher role type; could be one-time or recurring, could be based on career stage (prep, years of service)

### **Subsidy for SpEd Certification** (Cost TBD)

Subsidy for candidates become sped certified

# Non-Formula Based Funding Recommendations

**SSES Funding Increase Option (**Cost = \$100M to cover current waitlist and \$45M annual cost for continued one-time funding)

Provide increased funding support to cover growth of the Texas SSES program

Grants to Non-Profits (could be parent directed or state-directed) (Cost TBD)

Provide grant opportunity for Non-Profit organizations that are serving SPED s &MCIntedertisDi

### Non-Formula Based Funding Recommendations – Non-Publics, Residential, and Day Placements

Capacity improvements for In-District Programming for Day Placements (Cost TBD – Possible amounts range from \$2M to \$10M annually)

TEA would provide seed funding to create permanent capacity increases in day treatment program placements across the state of Texas. A \$4M grant would seed approximately 8-10 program start-up grants.

Use funding to incentivize capacity increases for locally based programs that keep students in their communities.

Cost Regulation for Residential Facility (Cost TBD - \$150K - \$300K (???) for Agency Admin to monitor costs)

Require rate reviews/approval by TEA (or HHSC)

Per-diem rates for nonpublic facilities (Similar to Illinois), HHSC set a flat rate of \$179.50 for room and board

### Cost Transparency (\$0 Cost)

Require facilities to publish tuition rates annually in order to decrease inconsistencies in pricing TEA only has monitoring authority. Statutory change would be needed in order to implement this recommendation.

#### **Build Statewide Capacity (\$0 Cost)**

Change current statute requiring that LEAs have an executed contract prior starting approval process. Work with existing HHSC facilities that could possibly do this work (SSLCs for example)

# Formula Based Funding Recommendations

### Transportation (See below for options)

Increase the Transportation Mileage Rate Increase from \$1.08 to \$1.29 = \$5M; \$1.08 to \$1.35 = \$10M; \$1.08 to \$1.42 = \$15M

**Intensity Based Service Formula** (Cost – TBD)

See following pages for detailed options

## Weighted Funding Tier Descriptors

Weighted Funding Tier One. Students in this tier receive resource room type services in one or two of the four main conte oe

# Additional Service Funding Groups Descriptors

## Weighted Funding Tiers Example


Seven weighted tiers using *weights applied to the adjusted basic allotment* and *special education* student average daily attendance.

Regular Program ADA Offset Ratio

Tier 1 – Weight TBD (est. 26% of special education ADA in tier)	2/6
Tier 2 – Weight TBD (est. 30% of special education ADA in tier)	0
Tier 3 – Weight TBD (est. 12% of special education ADA in tier)	4/6
Tier 4 – Weight TBD (est. 18% of special education ADA in tier)	0
Tier 5 – Weight TBD (est. 9.0% of special education ADA in tier)	5/6
Tier 6 – Weight TBD (est. 4.5% of special education ADA in tier)	6/6
Tier 7 – Weight TBD (est. 0.5% of special education ADA in tier)	6/6

### Estimated \$100M increase per year

(Regular Program ADA Offset Ratio) SPED FTE formulas would no longer be used. But given MFS constraints, a similar mechanism would be retained. To facilitate simplicity, a common ADA reduction factor will be applied per student given the students tier – eliminating the need to report contact hours (and eliminating the FTE system), while avoiding MFS issues



# Appendix

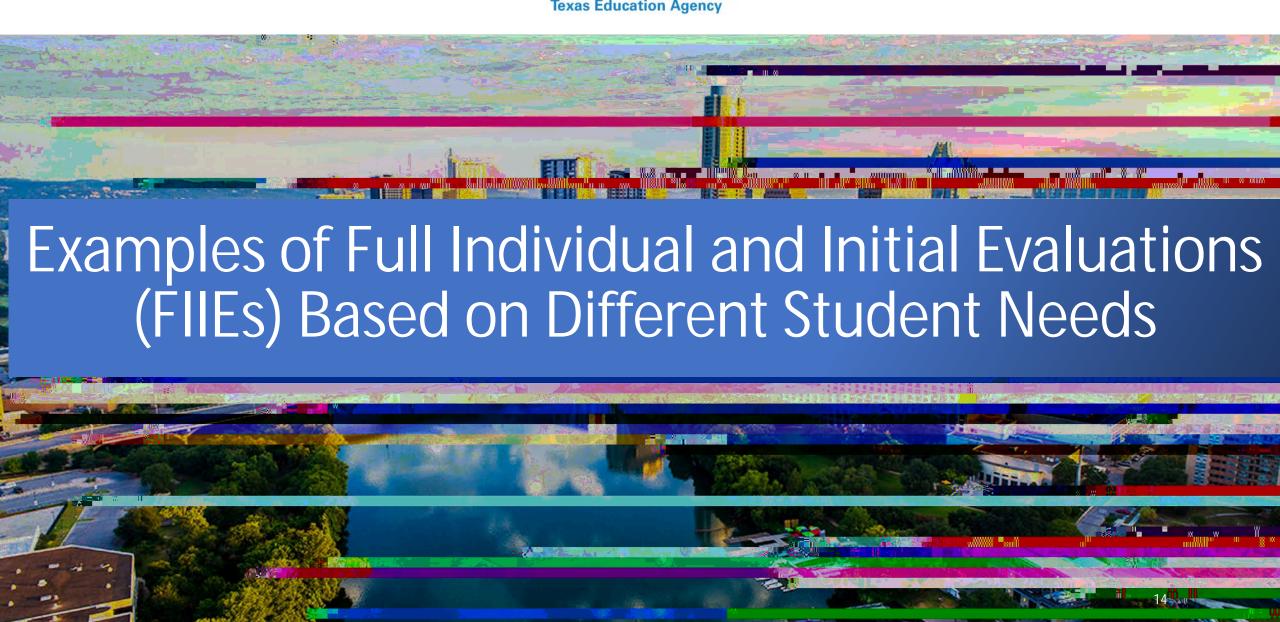
### CCMR Outcomes Bonus

For the purposes of


## CCMR Outcomes Bonus Funding

Funding Amounts				
	School Year 2019- 2020	School Year 2020- 2021	School Year 2021- 22 (Preliminary)	
Economically Disadvantaged	\$107,015,000	\$108,715,000	\$114,355,000	
Non-Economically Disadvantaged	\$131,469,000	\$105,885,000	\$137,493,000	
Special Education	\$1,738,000	\$1,762,000	\$1,730,000	
Statewide	\$240,222,000	\$216,362,000	\$253,578,000	

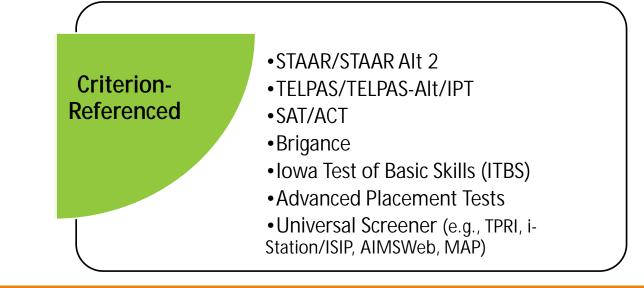





Evaluations must be sufficiently comprehensive to identify all the child's special education and related service needs



# Assessment includes gathering and reporting data from a variety of sources









Areas of Assessment	Evaluator(s) with Expertise in Area of Disability	Suspected Disability	Areas of Concern	2
	<b>○</b> ▲189	- W WW-		



Areas of Assessment	Evaluator(s) with Expertise in Area of Disability	Suspected Disability	Areas of Concern	Additional Components	
Communication	Speech Language Pathologist (SLP)	Speech or language impairment (SI)	Language/swallowing	Medical swallow study	
	Licensed Medical Practitioner Licensed ophthalmologist or	Other Health Impairment (OHI) for cerebral palsy	Medical		
Health, including hearing, vision, motor abilities	optometrist Occupational Therapist (OT)	Visual impairment (VI) Related service for occupational therapy	Vision Fine motor/feeding		
	Physical Therapist (PT) Certified orientation & mobility specialist (COMS)	Physical therapy	Gross motor/walking Orientation & mobility	006 Tw 3 Tr 2.831 0 Td()Тj1	1 (ri9)-3 (
			G5isuetdmi	riefor	

